
Graphs

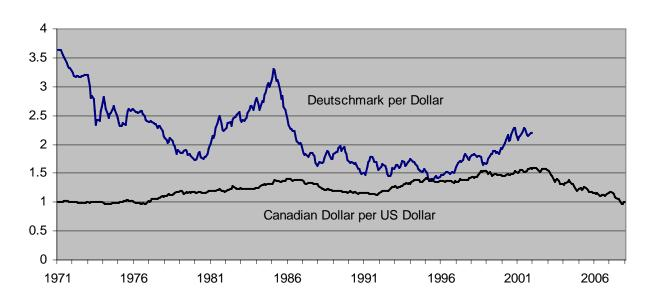
Chapter 19 Updated Feb 2009



3/12/2009 Leamer: Macroeconomic Patterns and Stories

Figure 19.1
US Dollar Exchange Rates v. German Mark and Canadian
Dollar

US Dollar Exchange Rates v. Canadian Dollar and the Deutschmark



3/12/2009 Leamer: Macroeconomic Patterns and Stories

Figure 19.2 US Dollar Exchange Rates

Canadian Dollar and Trade Weighted Exchange Index: Broad

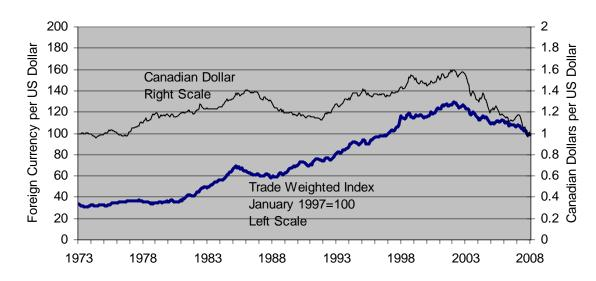
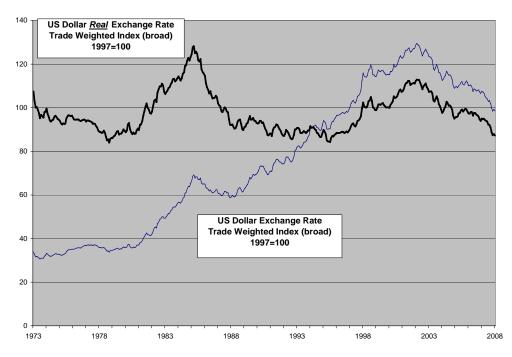


Figure 19.3 Real and Nominal Exchange Rates

Real and Nominal Exchange Rates



3/12/2009 Leamer: Macroeconomic Patterns and Stories

Figure 19.4 The Dollar and the Deficit

